### **A. GENERAL INFORMATION**

### A0 Respondent Information (Not for Publication)

Name:		
Title:		
Office:	Office of Planning and Institutional Research	
Mailing Address:	535 W 116th St	
City/State/Zip/Country:	New York, NY 10027	
Phone:		
Fax:		
E-mail Address:	opir@columbia.edu	

Are your responses to the CDS posted for reference on your institution's Web site?

Yes
No

If yes, please provide the URL of the corresponding Web page:

https://opir.columbia.edu/cds		

**A0A** We invite you to indicate if there are items on the CDS for which you cannot use the requested analytic convention, cannot provide data for the cohort requested, whose methodology is unclear, or about which you have questions or comments in general. This information will not be published but will help the publishers further refine CDS items.

### A1 Address Information

Name of College/University: Mailing Address: City/State/Zip/Country: Street Address (if different): City/State/Zip/Country: Main Phone Number: WWW Home Page Address: Admissions Phone Number: Admissions Toll-Free Phone Number: Admissions Office Mailing Address: City/State/Zip/Country: Admissions Fax Number: Admissions E-mail Address:

Columbia University in the City of New York
535 W 116th St
New York, NY 10027
212-854-1754
www.columbia.edu
212 Hamilton Hall MC2807 1130 Amsterdam Ave
New York, NY 10027
212-854-1209
ugrad-ask@columbia.edu

If there is a separate URL for your school's online application, please specify: https://undergrad.admissions.columbia.edu/apply

If you have a mailing address other than the above to which applications should be sent, please provide:

### A2 Source of institutional control (Check only one):

Х	

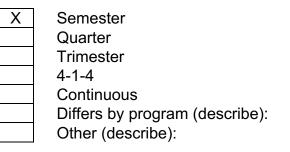
Public Private (nonprofit) Proprietary

### A3 Classify your undergraduate institution:



Coeducational college Men's college Women's college

### A4 Academic year calendar:



If your academic year has changed because of the COVID-19 pandemic, please indicate as other below.

A5 Degrees offered by your institution:

	Certificate
	Diploma
	Associate
	Transfer Associate
	Terminal Associate
Х	Bachelor's
Х	Postbachelor's certificate
Х	Master's
Х	Post-master's certificate
Х	Doctoral degree research/scholarship
Х	Doctoral degree – professional practice

### **B. ENROLLMENT AND PERSISTENCE**

### B1 Institutional Enrollment - Men and Women

Provide numbers of students for each of the following categories as of the institution's official fall reporting date<sup>1</sup> or as of **October 13, 2021.** 

• Note: Report students formerly designated as "first professional" in the graduate cells. For information on reporting study abroad students please see this link.

	FULL-TIME		PART-	TIME
	Men	Women	Men	Women
Undergraduates				
Degree-seeking, first-time freshmen	759	800	1	0
Other first-year, degree-seeking				
All other degree-seeking	2,548	2,589	6	7
Total degree-seeking	3,307	3,389	7	7
All other undergraduates enrolled in credit courses				
Total undergraduates	3,307	3,389	7	7
Graduate	Graduate Students			
Degree-seeking, first-time				
All other degree-seeking				
All other graduates enrolled in credit courses				

<sup>&</sup>lt;sup>1</sup> Data pulled as of October 27, 2021

The information provided is accurate and complete to the best of our knowledge, as derived from available records relied on by the University.

Total graduate <sup>2</sup>	9,210	11,551	1,956	2,227
Total all students	12,517	14,940	1,963	2,234
Total all undergraduates <sup>3</sup>	6,710			
Total all graduate	24,944			
<b>GRAND TOTAL ALL STUDENTS<sup>4</sup></b>	33,775			

### B2 Enrollment by Racial/Ethnic Category

Provide numbers of undergraduate students for each of the following categories as of the institution's official fall reporting date or as of **October 13, 2021.** 

- Include international students only in the category "Nonresident aliens."
- Complete the "Total Undergraduates" column only if you cannot provide data for the first two columns.

• Report as your institution reports to IPEDS: persons who are Hispanic should be reported only on the Hispanic line, not under any race, and persons who are non-Hispanic multi-racial should be reported only under "Two or more races."

	Degree-Seeking First-Time First Year	Degree-Seeking Undergraduates (include first-time first-year)
Nonresident aliens	202	1,083
Hispanic/Latino	272	1,047
Black or African American, non-Hispanic	156	557
White, non-Hispanic	475	2,014
American Indian or Alaska Native, non- Hispanic	6	30

<sup>&</sup>lt;sup>2</sup> Total graduate figures are for the entire University and are reported in both the Columbia College/Columbia Engineering and Columbia General Studies versions of the CDS. These numbers align with Columbia's 2021 IPEDS Fall Enrollment submission.

<sup>&</sup>lt;sup>3</sup> Total all undergraduates includes only Columbia College/Columbia Engineering undergraduates.

<sup>&</sup>lt;sup>4</sup> Grand Total All Students also includes 2,123 Columbia General Studies undergraduates.

The information provided is accurate and complete to the best of our knowledge, as derived from available records relied on by the University.

TOTAL	1,560	6,710
Race and/or ethnicity unknown	25	94
Two or more races, non-Hispanic	109	448
Native Hawaiian or other Pacific Islander, non-Hispanic	4	8
		·,· <b>_</b>
Asian, non-Hispanic	311	1.429

### Persistence<sup>5</sup>

### B3 Number of degrees awarded by your institution from July 1, 2020, to June 30, 2021

Certificate/diploma	
Associate degrees	
Bachelor's degrees <sup>6</sup>	1,512
Postbachelor's certificates <sup>7</sup>	71
Master's degrees	8,526
Post-Master's certificates	1,098
Doctoral degrees – research/scholarship	509
Doctoral degrees – professional practice	917
Doctoral degrees – other	

<sup>&</sup>lt;sup>5</sup> Graduate degrees are reported for the entire University in both the Columbia College/Columbia Engineering and Columbia General Studies versions of the CDS.

<sup>&</sup>lt;sup>6</sup> Bachelor's degrees includes only Columbia College/Columbia Engineering undergraduates.

<sup>&</sup>lt;sup>7</sup> Includes graduates of the GS Postbac Premed Program.

The information provided is accurate and complete to the best of our knowledge, as derived from available records relied on by the University.

### **B4-B21: Graduation Rates**

Α

The items in this section correspond to data elements collected by the IPEDS Web-based Data Collection System's Graduation Rate Survey (GRS).

• For complete instructions and definitions of data elements, see the IPEDS GRS Forms and Instructions for the 2021-2022 Survey. <u>https://nces.ed.gov/ipeds/use-the-data/survey-components/9/graduation-rates</u>

## In the following section for bachelor's or equivalent programs, please disaggregate the Fall 2014 and Fall 2015 cohorts (formerly CDS B4-B11) into four groups:

- Students who received a Federal Pell Grant\*
- · Recipients of a subsidized Stafford Loan who did not receive a Pell Grant
- Students who did not receive either a Pell Grant or a subsidized Stafford Loan
- Total (all students, regardless of Pell Grant or subsidized loan status)

\*Students who received both a Federal Pell Grant and a subsidized Stafford Loan should be reported in the "Recipients of a Federal Pell Grant" column.

For each graduation rate grid below, the numbers in the first three columns for Questions A-G should sum to the cohort total in the fourth column (formerly CDS B4-B11).

#### For Bachelor's or Equivalent Programs

Please provide data for the **Fall 2015** cohort if available. If Fall 2015 cohort data are not available, provide data for the **Fall 2014** cohort.

#### Fall 2015 Cohort

	Recipients of a Federal Pell Grant	Recipients of a Subsidized Stafford Loan who did not receive a Pell Grant	Students who did not receive either a Pell Grant or a subsidized Stafford Loan	Total (sum of 3 columns to the left)
Initial 2015 cohort of first-time, full-time, bachelor's (or equivalent) degree-seeking undergraduate students	239	56	1,095	1,390

В	Of the initial 2015 cohort, how many did not persist and did not graduate for the following reasons: • Deceased • Permanently Disabled • Armed Forces • Foreign Aid Service of the Federal Government • Official church missions • Report Total Allowable Exclusions	0	0	4	4
С	Final 2015 cohort, after adjusting for allowable exclusions	239	56	1,091	1,386
D	Of the initial 2015 cohort, how many completed the program in four years or less (by Aug. 31, 2019)	196	48	963	1,207
Е	Of the initial 2015 cohort, how many completed the program in more than four years but in five years or less (after Aug. 31, 2019 and by Aug. 31, 2020)	21	4	58	83
F	Of the initial 2015 cohort, how many completed the program in more than five years but in six years or less (after Aug. 31, 2020 and by Aug. 31, 2021)	6	0	24	30
G	Total graduating within six years (sum of lines D, E, and F)	223	52	1,045	1,320

н	Six-year graduation rate for 2015 cohort (G divided by C)	93%	93%	96%	95%	
---	---	-----	-----	-----	-----	--

#### Fall 2014 Cohort

		Recipients of a Federal Pell Grant	Recipients of a Subsidized Stafford Loan who did not receive a Pell Grant	Students who did not receive either a Pell Grant or a subsidized Stafford Loan	Total (sum of 3 columns to the left)
A	Initial 2014 cohort of first-time, full-time, bachelor's (or equivalent) degree-seeking undergraduate students				
В	Of the initial 2014 cohort, how many did not persist and did not graduate for the following reasons: • Deceased • Permanently Disabled • Armed Forces • Foreign Aid Service of the Federal Government • Official church missions • Report Total Allowable Exclusions				
с	Final 2014 cohort, after adjusting for allowable exclusions				

D	Of the initial 2014 cohort, how many completed the program in four years or less (by Aug. 31, 2018)		
E	Of the initial 2014 cohort, how many completed the program in more than four years but in five years or less (after Aug. 31, 2018 and by Aug. 31, 2019)		
F	Of the initial 2014 cohort, how many completed the program in more than five years but in six years or less (after Aug. 31, 2019 and by Aug. 31, 2020)		
G	Total graduating within six years (sum of lines D, E, and F)		
н	Six-year graduation rate for 2014 cohort (G divided by C)		

#### For Two-Year Institutions

Please provide data for the 2018 cohort if available. If 2018 cohort data are not available, provide data for the 2017 cohort.

		2018 Cohort	2017 Cohort
B12	Initial cohort, total of first-time, full-time degree/certificate-seeking students:		
B13	Of the initial cohort, how many did not persist and did not graduate for the following reasons: • Death • Permanently Disability • Service in the armed forces, • Foreign aid service of the federal government • Official church missions • Report total allowable exclusions		

B14	Final cohort, after adjusting for allowable exclusions:	0	0
B15	Completers of programs of less than two years duration (total):		
B16	Completers of programs of less than two years within 150 percent of normal time:		
B17	Completers of programs of at least two but less than four years (total):		
B18	Completers of programs of at least two but less than four-years within 150 percent of normal time:		
B19	Total transfers-out (within three years) to other institutions:		
B20	Total transfers to two-year institutions:		
B21	Total transfers to four-year institutions:		

#### **B22. Retention Rates**

Report for the cohort of all full-time, first-time bachelor's (or equivalent) degree-seeking undergraduate students who entered in Fall 2020 (or the preceding summer term).

• The initial cohort may be adjusted for students who departed for the following reasons:

\* Death

- \* Permanent Disability
- \* Service in the armed forces
- \* Foreign aid service of the federal government
- \* Official church missions
- \* No other adjustments to the initial cohort should be made.

**B22** For the cohort of all full-time bachelor's (or equivalent) degree-seeking undergraduate students who entered your institution as freshmen in Fall 2020 (or the preceding summer term), what percentage was enrolled at your institution as of the date your institution calculates its official enrollment in Fall 2021.

99%

### C. FIRST-TIME, FIRST-YEAR (FRESHMAN) ADMISSION

### C1-C2: Applications

- C1 First-time, first-year (freshman) students: Provide the number of degree-seeking, first-time, first-year students who applied, were admitted, and enrolled (full- or part-time) in Fall 2021.
  - Include early decision, early action, and students who began studies during summer in this cohort.
  - Applicants should include only those students who fulfilled the requirements for consideration for admission (i.e., who completed actionable applications) and who have been notified of one of the following actions: admission, non-admission, placement on waiting list, or application withdrawn (by applicant or institution).
  - Since the total may include students who did not provide gender data, the detail need not sum to the total.

Total first-time, first-year (freshman) men who applied	25,145
Total first-time, first-year (freshman) women who applied	35,406

Total first-time, first-year (freshman) men who were admitted	1,135
Total first-time, first-year (freshman) women who were admitted	1,220

Total full-time, first-time, first-year (freshman) men who enrolled759Total part-time, first-time, first-year (freshman) men who enrolled1

Total full-time, first-time, first-year (freshman) women who enrolled	800
Total part-time, first-time, first-year (freshman) women who enrolled	0

Total first-time, first-year (degree-seeking) who applied	60,551
Total first-time, first-year (degree-seeking) who were admitted	2,355
Total first-time, first-year (degree-seeking) who enrolled	1,560

### C2 Freshman wait-listed students

Students who met admission requirements but whose final admission was contingent on space availability

Do you have a policy of placing students on a waiting list?

Yes No X

If yes, please answer the questions below for Fall 2021 admissions:

WAITING LIST	TOTAL
Number of qualified applicants offered a place on waiting list:	
Number accepting a place on the waiting list:	
Number of wait-listed students admitted:	

	Yes	No
Is your waiting list ranked?		
If yes, do you release that information to students?		
Do you release that information to school counselors?		

C3-C5: Admission Requirements

### C3 High school completion requirement

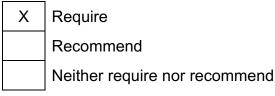
Check the appropriate box to identify your high school completion requirement for degree-seeking entering students:

Х	

High school diploma is required and GED is accepted

High school diploma is required and GED is not accepted

- High school diploma or equivalent is not required
- C4 Does your institution require or recommend a general college-preparatory program for degreeseeking students?



**Distribution of high school units required and/or recommended.** Specify the distribution of academic high school course units required and/or recommended of all or most degree-seeking students using Carnegie units (one unit equals one year of study or its equivalent). If you use a different system for calculating units, please convert.

	Units Required	Units Recommended
Total academic units		
English	4	4
Mathematics	4	4
Science	3	4
Of these, units that must be lab	3	4
Foreign language	3	4
Social studies		
History	3	4
Academic electives	3	4
Computer Science		
Visual/Performing Arts		
Other (specify)		

### C6-C7: Basis for Selection

Do you have an open admission policy, under which virtually all secondary school graduates or

**C6** students with GED equivalency diplomas are admitted without regard to academic record, test scores, or other qualifications? If so, check which applies:

Open admission policy as described above for all

students

**C5** 

Open admission policy as described above for most students, but--

- selective admission for out-of-state students
- selective admission to some programs
  - other (explain):

C7 Relative importance of each of the following academic and nonacademic factors in your firsttime, first-year, degree-seeking (freshman) admission decisions.

	Very Important	Important	Considered	Not Considered
Academic				
Rigor of secondary school record	Х			
Class rank	Х			
Academic GPA	Х			
Standardized test scores			Х	
Application Essay	Х			
Recommendation(s)	Х			
Nonacademic				
Interview			Х	
Extracurricular activities	Х			
Talent/ability		Х		
Character/personal qualities	Х			
First generation			Х	
Alumni/ae relation			Х	
Geographical residence			Х	
State residency				Х
Religious affiliation/commitment				Х
Racial/ethnic status			Х	
Volunteer work			Х	
Work experience			Х	
Level of applicant's interest				Х

### C8: SAT and ACT Policies

### Entrance exams

Does your institution make use of SAT, ACT, or SAT Subject Test scores in **admission** decisions for first-time, first-year, degree-seeking applicants?

Yes	No
х	

**C8A** If yes, place check marks in the appropriate boxes below to reflect your institution's policies for use in admission for **Fall 2023**.

	ADMISSION				
	Require	Recommend	Require for Some	Consider if Submitted	Not Used
SAT or ACT				Х	
ACT Only					
SAT Only					
SAT and SAT Subject Tests or ACT					
SAT Subject Tests				Х	

If your institution will make use of the ACT in admission decisions for first-time, first-year, degree-seeking
 applicants for Fall 2023 please indicate which ONE of the following applies (regardless of whether the writing score will be used in the admissions process):

ACT with writing required

ACT with writing recommended

X ACT with or without writing accepted

**C8B** If your institution will make use of the SAT in admission decisions for first-time, first-year, degree-seeking applicants for **Fall 2023** please indicate which ONE of the following applies (regardless of whether the Essay score will be used in the admissions process):

	S
	S
Х	S

SAT with Essay component required

SAT with Essay component recommended

SAT with or without Essay component accepted

**C8C** Please indicate how your institution will use the SAT or ACT essay component; check all that apply.

	SAT essay	ACT essay
For admission		
For placement		
For advising		
In place of an application essay		
As a validity check on the		
application process		
No college policy as of now		
Not using essay component	Х	Х

C8D In addition, does your institution use applicants' test scores for academic advising?

	Yes
Х	No

C8E	Latest date by which SAT or ACT scores must be received for fall-term admission	February 1, 2023
	Latest date by which SAT Subject Test scores must be received for fall-term admission	February 1, 2023

**C8F** If necessary, use this space to clarify your test policies (e.g., if tests are recommended for some students, or if tests are not required of some students):

**C8G** Please indicate which tests your institution uses for **placement (e.g., state tests)**:

SAT
ACT
SAT Subject Tests
AP
CLEP
Institutional Exam
State Exam (specify):

### C9-C12: Freshman Profile

Provide information for ALL enrolled, degree-seeking, full-time and part-time, first-time, first-year (freshman) students enrolled in Fall 2021, including students who began studies during summer, international students/nonresident aliens, and students admitted under special arrangements.

## C9 Percent and number of first-time, first-year (freshman) students enrolled in Fall 2021 who submitted national standardized (SAT/ACT) test scores.

# • Include information for ALL enrolled, degree-seeking, first-time, first-year (freshman) students

### who submitted test scores.

 Do not include partial test scores (e.g., mathematics scores but not critical reading for a category of

students) or combine other standardized test results (such as TOEFL) in this item.

- Do not convert SAT scores to ACT scores and vice versa.
- If a student submitted multiple sets of scores for a single test, report this information according to how

you use the data. For example:

- If you consider the highest scores from either submission, use the highest combination of scores (e.g., verbal from one submission, math from the other).
- If you average the scores, use the average to report the scores.

	Percent	Number
Submitting SAT Scores	44%	683
Submitting ACT Scores	29%	453

For each assessment listed below, report the score that represents the 25th percentile (the score that 25 percent of the freshman population scored at or below) and the 75th percentile score (the score that 25 percent scored at or above).

Assessment	25th Percentile	75th Percentile
SAT Composite	1490	1560
SAT Evidence-Based Reading and Writing	720	770
SAT Math	750	800
ACT Composite	34	35
ACT Math	32	35
ACT English	35	36
ACT Writing	8	10

### Percent of first-time, first-year (freshman) students with scores in each range:

Score Range	SAT Evidence- Based Reading and Writing	SAT Math
700-800	88%	95%
600-699	11%	5%
500-599	1%	0%
400-499		
300-399		
200-299		
Totals should = 100%	100%	100%

Score Range	SAT Composite
1400-1600	93%
1200-1399	7%
1000-1199	0%
800-999	
600-799	
400-599	
Totals should = 100%	100%

Score Range	ACT Composite	ACT English	ACT Math
30-36	99%	97%	87%
24-29	1%	3%	12%
18-23	0%	<1%	<1%
12-17			
6-11			
Below 6			
Totals should = 100%	100%	100%	100%

Percent of all degree-seeking, first-time, first-year (freshman) students who had high school
 C10 class rank within each of the following ranges (report information for those students from whom you collected high school rank information)

Assessment	Percent	
Percent in top tenth of high school graduating class	95.7%	
Percent in top quarter of high school graduating class	98.4%	
Percent in top half of high school graduating class	100%	Top half +
Percent in bottom half of high school graduating class		bottom half = 100%
Percent in bottom quarter of high school graduating class		
Percent of total first-time, first-year (freshmen) students who		
submitted high school class rank:	27.4	

Percentage of all enrolled, degree-seeking, first-time, first-year (freshman) students who had

C11 high school grade-point averages within each of the following ranges (using 4.0 scale). Report information only for those students from whom you collected high school GPA.

Score Range	Percent
Percent who had GPA of 4.0	
Percent who had GPA between 3.75 and 3.99	
Percent who had GPA between 3.50 and 3.74	
Percent who had GPA between 3.25 and 3.49	
Percent who had GPA between 3.00 and 3.24	
Percent who had GPA between 2.50 and 2.99	
Percent who had GPA between 2.0 and 2.49	
Percent who had GPA between 1.0 and 1.99	
Percent who had GPA below 1.0	
Totals should = 100%	


C12 Average high school GPA of all degree-seeking, first-time, first-year (freshman) students who submitted GPA: Percent of total first-time, first-year (freshman) students who submitted high school GPA:

### C13-C20: Admission Policies

C13 Application Fee

If your institution has waived its application fee for the Fall 2022 admission cycle please select no.

	Yes	No
Does your institution have an application fee?	Х	



If you have an application fee and an on-line application option, please indicate policy for students who apply on-line:

Х	Same fee	
	Free	
	Reduced	

Can on-line application fee be waived for applicants with financial need?

Yes	No
Х	

No

Yes


Х

### C14 Application closing date

Does your institution have an application closing date?

	Date
Application closing date (fall)	January 1
Priority Date	

## C15 Are first-time, first-year students accepted for terms other than the fall?



C16	Notification to applicants of admission decision sent (fill in one
	only)

X	On a rolling basis beginning (date): By (date): Other:	April 1	- -
C17	<b>Reply policy for admitted appl</b> only)	icants (fill in one	
	Must reply by (date):		_
X	No set date Must reply by May 1st or within Other:	1	_ weeks if notified thereafter
	Deadline for housing deposit (MMDD): Amount of housing deposit:		-
	Refundable if student does not enroll?		
	Yes, in full Yes, in part No		
C18	Deferred admission		

### Does your institution allow students to postpone enrollment after admission?

Yes	No
Х	

If yes, maximum period of postponement:

2 years

### C19 Early admission of high school students

Does your institution allow high school students to enroll as full-time, first-time, first-year (freshman) students one year or more before high school graduation?

**C20** Common Application: Question removed from CDS. (Initiated during 2006-2007 cycle)

## C21-C22: Early Decision and Early Action Plans

### C21 Early Decision

Does your institution offer an early decision plan (an admission plan that permits students to apply and be notified of an admission decision well in advance of the regular notification date and that asks students to commit to attending if accepted) for first-time, first-year (freshman) applicants for fall enrollment? If "yes," please complete the following: First or only early decision plan closing date First or only early decision plan notification date Other early decision plan closing date Other early decision plan notification date

### For the Fall 2021 entering class:

Number of early decision applications received by your institution	6,435
Number of applicants admitted under early decision plan	768

The information provided is accurate and complete to the best of our knowledge, as derived from available records relied on by the University.

	Yes	No
ə, gh		х

No

Yes

Х

November 1

December 15

Please provide significant details about your early decision plan:

### C22 Early action

	Yes	No
Do you have a nonbinding early action plan whereby students are notified of an admission decision well in advance of the regular notification date but do not have to commit to attending your college? If "yes," please complete the following:		Х
Early action closing date		
Early action notification date		
	Yes	No
Is your early action plan a "restrictive" plan under which you limit students from applying to other early plans?		

### **D. TRANSFER ADMISSION**

### D1-D2: Fall Applicants

D1 Does your institution enroll transfer students? (If no, please skip to Section E) If yes, may transfer students earn advanced standing credit by transferring credits earned from course work completed at other colleges/universities?

Yes	No
Х	
х	

**D2** Provide the number of students who applied, were admitted, and enrolled as degree-seeking transfer students in **Fall 2021.**<sup>8</sup>

	Applicants	Admitted Applicants	Enrolled Applicants
Men	1,539	261	231
Women	1,500	187	156
Total	3,039	448	387

### D3-D11: Application for Admission


**D3** Indicate terms for which transfers may enroll:

X

Fall Winter Spring Summer

<sup>8</sup> Includes the 3-2 Combined Plan program in Engineering (273 applicants, 85 women; 226 admitted applicants, 73 women; 198 enrolled applicants, 67 women). The information provided is accurate and complete to the best of our knowledge, as derived from available records relied on by the University.

D4 Must a transfer applicant have a minimum number of credits completed or else must apply as an entering freshman? If yes, what is the minimum number of credits and the unit of measure?



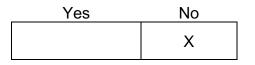
**D5** Indicate all items required of transfer students to apply for admission:

	Required of All	Recommended of All	Recommended of Some	Required of Some	Not Required
High school transcript	Х				
College transcript(s)	Х				
Essay or personal statement	х				
Interview					Х
Standardized test scores					Х
Statement of good standing from prior institution(s)	х				

- **D6** If a minimum high school grade point average is required of transfer applicants, specify (on a 4.0 scale):
- **D7** If a minimum college grade point average is required of transfer applicants, specify (on a 4.0 scale):
- **D8** List any other application requirements specific to transfer applicants:
- **D9** List application priority, closing, notification, and candidate reply dates for transfer students. If applications are reviewed on a continuous or rolling basis, place a check mark in the "Rolling admission" column.

D9		Priority Date	Closing Date	Notification Date	Reply Date	Rolling Admission
D9	Fall		March 1	May 15	May 31	
D9	Winter					
D9	Spring					
D9	Summer					

**D10** Does an open admission policy, if reported, apply to transfer students?



**D11** Describe additional requirements for transfer admission, if applicable:

### D12-D17: Transfer Credit Policies

- D12 Report the lowest grade earned for any course that may be transferred for credit: C
- D13Maximum number of credits or courses that may be transferredNumberUnit Typefrom a two-year institution:64 (CC); 68<br/>(EN)credits
- **D14** Maximum number of credits or courses that may be transferred from a four-year institution:

	Number	Unit Type
d	64 (CC); 68 (EN)	credits

**D15** Minimum number of credits that transfers must complete at your institution to earn an associate degree:

D16	Minimum number of credits that transfers must complete at
	your institution to earn a bachelor's degree:

60

D17 Describe other transfer credit policies:

### D18-D22: Military Service Transfer Credit Policies

**D18** Does your institution accept the following military/veteran transfer credits:

American Council on Education (ACE) College Level Examination Program (CLEP) DANTES Subject Standardized Tests (DSST)

Yes	No

Unit Type

**D19** Maximum number of credits or courses that may be transferred based on military education evaluated by the American Council on Education (ACE):

1	Number	Unit Type	

Number

**D20** Maximum number of credits or courses that may be transferred based on Department of Defense supported prior learning assessments (College Level Examination Program (CLEP) or DANTES Subject Standardized Tests (DSST)):

Unit Type

**D21** Are the military/veteran credit transfer policies published on your website?

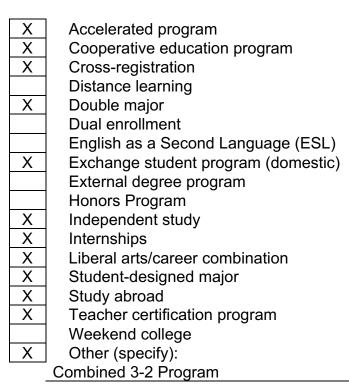
Yes	No

If yes, please provide the URL where the policy can be located:

D22 Describe other military/veteran transfer credit policies unique to your institution:

### E. ACADEMIC OFFERINGS AND POLICIES

**E1 Special study options:** Identify those programs available at your institution. Refer to the glossary for definitions.



E2 Has been removed from the CDS.

# E3 Areas in which all or most students are required to complete some course work prior to graduation:



Arts/fine arts

v	Computer literacy 9
Х	Computer literacy <sup>9</sup>
Х	English (including composition)
Х	Foreign languages
Х	History
Х	Humanities
Х	Mathematics
Х	Philosophy
Х	Sciences (biological or physical)
	Social science
Х	Other (describe):
	Physical Education

<sup>&</sup>lt;sup>9</sup> Computer literacy is required of Engineering students.

The information provided is accurate and complete to the best of our knowledge, as derived from available records relied on by the University.

### F. STUDENT LIFE

F1 Percentages of first-time, first-year (freshman) degree-seeking students and degree-seeking undergraduates enrolled in Fall 2021 who fit the following categories:

	First-time, first- year (freshman) students	Undergraduates
Percent who are from out of state (exclude	040/	700/
international/nonresident aliens from the numerator and denominator)	81%	79%
Percent of men who join fraternities	8%	11%
Percent of women who join sororities	11%	13%
Percent who live in college-owned, - operated, or -affiliated housing	100%	87%
Percent who live off campus or commute	0%	13%
Percent of students age 25 and older	0%	Less than 1%
Average age of full-time students	18	20
Average age of all students (full- and part- time)	18	20


- **F2** Activities offered. Identify those programs available at your institution.
- X X X X X X X X X X
- Campus Ministries
- Choral groups
- Concert band
- Dance
- Drama/theater
- International Student Organization
- Jazz band
- Literary magazine

- Marching band Х Х Model UN Х Music ensembles Х Musical theater X X X X X X Opera Pep band Radio station Student government Student newspaper Х Student-run film society Х Symphony orchestra Х **Television station** Х Yearbook
- **F3 ROTC** (program offered in cooperation with Reserve Officers' Training Corps)

	On Campus	At Cooperating Institution	Name of Cooperating Institution
Army ROTC is offered:		Х	Fordham University
Naval ROTC is offered:	Х		
Air Force ROTC is offered:		Х	Manhattan College

**F4 Housing:** Check all types of college-owned, -operated, or -affiliated housing available for undergraduates at your institution.

Х	Coed dorms
	Men's dorms
	Women's dorms
	Apartments for married students
	Apartments for single students
x	Special housing for disabled
	students



Special housing for international students Fraternity/sorority housing Cooperative housing Theme housing Wellness housing Other housing options

(specify):

### **G. ANNUAL EXPENSES**

**G0** Please provide the URL of your institution's net price calculator: https://undergrad.admissions.columbia.edu/affordability/calculator

### Provide 2022-2023 academic year costs of attendance for the following categories that are applicable to your institution

Check here if your institution's 2022-2023 academic year costs of attendance are not available at this time and provide an appr 2022-2023 academic year costs of attendance will be available:

## G1 Undergraduate full-time tuition, required fees, room and board

List the typical tuition, required fees, and room and board for a full-time undergraduate student for the **FULL 2022-2023** acader institutions that derive annual tuition by multiplying credit hour cost by number of credits).

- A full academic year refers to the period of time generally extending from September to June; usually equated to two semesters, two trimesters, three quarters, or the period covered by a four-one-four plan.
- Room and board is defined as double occupancy and 19 meals per week or the maximum meal plan.
- **Required fees** include only charges that all full-time students must pay that are **not** included in tuition (e.g., registration, health, or activity fees.)
- Do *not* include optional fees (e.g., parking, laboratory use).

G1

	First-Year	Undergraduates
PRIVATE INSTITUTIONS		
Tuition:	\$62,570	\$62,570
PUBLIC INSTITUTIONS		
Tuition: In-district	NA	NA
Tuition: In-state (out-of-district):	NA	NA
Tuition: Out-of-state:	NA	NA

Tuition: Non-resident alien	NA	NA
FOR ALL INSTITUTIONS		
Required Fees <sup>10</sup>	\$3,569	\$2,954
Room and Board (on-campus):	\$16,286	\$16,212
Room Only (on-campus):	\$9,986	\$11,096
Board Only (on-campus meal plan):	\$6,300	\$5,116

Comprehensive tuition and room and board fee (if your college cannot provide separate tuition and room and board fees):

Other:

Maximum Minimum **G2** Number of credits per term a student can 12 take for the stated full-time tuition. Yes No **G**3 Do tuition and fees vary by year of study Х (e.g., sophomore, junior, senior)?<sup>11</sup> **G4** Do tuition and fees vary by undergraduate Х instructional program? If yes, what percentage of full-time undergraduates pay more than the tuition and fees reported in G1?

<sup>&</sup>lt;sup>10</sup> Incoming students are charged one-time fees for documents and orientation totaling \$615.

<sup>&</sup>lt;sup>11</sup> Incoming students are charged one-time fees for documents and orientation totaling \$615.

The information provided is accurate and complete to the best of our knowledge, as derived from available records relied on by the University.

**G5** Provide the estimated expenses for a typical full-time undergraduate student:

	Residents	Commuters (living at home)	Commuters (not living at home)
Books and supplies:	\$1,366	\$1,366	\$1,366
Room only:			\$11,096
Board only:		\$3,724	\$5,116
Room and board total*			\$16,212
Transportation:	Varies	\$1,142	Varies
Other expenses:	\$2,306	\$2,306	\$2,306

\* If your college cannot provide separate room and board figures for commuters not living at home

### **G6** Undergraduate per-credit-hour charges (tuition only):

PRIVATE INSTITUTIONS:12	\$2,092
PUBLIC INSTITUTIONS:	NA
In-district:	NA
In-state (out-of-district):	NA
Out-of-state:	NA
NONRESIDENT ALIENS:	NA

<sup>&</sup>lt;sup>12</sup> Tuition is assessed as a flat rate. In the event additional points are needed in a 9th term for degree completion, tuition is assessed at \$2,092 / point. The information provided is accurate and complete to the best of our knowledge, as derived from available records relied on by the University.

### H. FINANCIAL AID

Please refer to the following financial aid definitions when completing Section H.

Awarded aid: The dollar amounts offered to financial aid applicants.

**Financial aid applicant:** Any applicant who submits any one of the institutionally required financial aid applications/forms, such as the FAFSA.

**Indebtedness:** Aggregate dollar amount borrowed through any loan program (federal, state, subsidized, unsubsidized, private, etc.; excluding parent loans) while the student was enrolled at an institution. Student loans co-signed by a parent are assumed to be the responsibility of the student and **should** be included.

**Institutional scholarships and grants:** Endowed scholarships, annual gifts and tuition funded grants for which the institution determines the recipient.

**Financial need:** As determined by your institution using the federal methodology and/or your institution's own standards.

**Need-based aid:** College-funded or college-administered award from institutional, state, federal, or other sources for which a student must have financial need to qualify. This includes both institutional and non-institutional student aid (grants, jobs, and loans).

**Need-based scholarship or grant aid:** Scholarships and grants from institutional, state, federal, or other sources for which a student must have financial need to qualify.

**Need-based self-help aid:** Loans and jobs from institutional, state, federal, or other sources for which a student must demonstrate financial need to qualify.

**Non-need-based scholarship or grant aid:** Scholarships and grants, gifts, or merit-based aid from institutional, state, federal, or other sources (including unrestricted funds or gifts and endowment income) awarded solely on the basis of academic achievement, merit, or any other non-need-based reason. When reporting questions H1 and H2, non-need-based aid that is used to meet need should be counted as need-based aid.

Note: Suggested order of precedence for counting non-need money as need-based:

1. Non-need institutional grants6. Non-need

6. Non-need outside grants

- 2. Non-need tuition waivers
- 3. Non-need athletic awards
- 4. Non-need federal grants

- 7. Non-need student loans
- 8. Non-need parent loans
- 9. Non-need work

5. Non-need state grants

**Non-need-based self-help aid:** Loans and jobs from institutional, state, or other sources for which a student need not demonstrate financial need to qualify.

**Private student loans:** A nonfederal loan made by a lender such as a bank, credit union or private lender used to pay for up to the annual cost of education, less any financial aid received.

**External scholarships and grants:** Scholarships and grants received from outside (private) sources that students bring with them (e.g., Kiwanis, National Merit scholarships). The institution may process paperwork to receive the dollars, but it has no role in determining the recipient or the dollar amount awarded.

**Work study and employment:** Federal and state work study aid, and any employment packaged by your institution in financial aid awards.

# DO NOT INCLUDE ANY AID RELATED TO THE CARES ACT OR UNIQUE THE COVID-19 PANDEMIC

### Aid Awarded to Enrolled Undergraduates

- H1 Enter total dollar amounts **awarded** to enrolled full-time and less than full-time degree-seeking undergraduates (using the same cohort reported in CDS Question B1, "total degree-seeking" undergraduates) in the following categories.<sup>13</sup>
  - If the data being reported are final figures for the 2020-2021 academic year (see the next item below), use the 2020-2021 academic year's CDS Question B1 cohort.
  - Include aid awarded to international students (i.e., those not qualifying for federal aid).
  - Aid that is non-need-based but that was used to meet need should be reported in the need-based aid column.

<sup>&</sup>lt;sup>13</sup> Table H1 includes aid for the entire year, including the Summer term, if applicable.

The information provided is accurate and complete to the best of our knowledge, as derived from available records relied on by the University.

• For a suggested order of precedence in assigning categories of aid to cover need, see the entry for "non-need-based scholarship or grant aid" on the last page of the definitions section.

• Do NOT include any aid related to the CARES Act or unique to the COVID-19 pandemic.

	2021-2022	2020-2021
	Final	Final
Indicate the academic year for which data are reported for <b>items H1, H2, H2A</b> , and <b>H6</b> below:	X	
Which people analysis mathedalamy decay your institution was in aver	nding institutions	

Which needs-analysis methodology does your institution use in awarding institutional aid? (Formerly H3)

Х

Federal methodology (FM) Institutional methodology (IM) Both FM and IM

	Need-based (Include non- need-based aid use to meet need.)	Non-need- based (Exclude non- need-based aid use to meet need.)
Scholarships/Grants		
Federal	\$8,611,891	\$0
State all states, not only the state in which your institution is		
located	\$1,986,862	\$19,133
<b>Institutional:</b> Endowed scholarships, annual gifts and tuition funded grants, awarded by the college, excluding athletic aid and		
tuition waivers (which are reported below).	\$186,386,228	\$0
Scholarships/grants from external sources (e.g. Kiwanis, National Merit) not awarded by the college	\$4,182,573	\$1,465,239

Total Scholarships/Grants	\$201,167,554	\$1,484,372
Self-Help		
Student loans from all sources (excluding parent loans)	\$1,832,838	\$8,103,193
Federal Work-Study	\$5,621,632	
State and other (e.g., institutional) work-study/employment		
(Note: Excludes Federal Work-Study captured above.)	\$2,733,785	\$18,563
Total Self-Help	\$10,188,255	\$8,121,756
Parent Loans	\$160,834	\$7,546,383
Tuition Waivers	\$1,089,327	\$7,862,941
Note: Reporting is optional. Report tuition waivers in this row if you		
choose to report them. Do not report tuition waivers elsewhere. <sup>14</sup>		
Athletic Awards	\$0	\$0

**H2** Number of Enrolled Students Awarded Aid: List the number of degree-seeking full-time and less-than-full-time undergraduates who applied for and were awarded financial aid from any source.<sup>15</sup>

### • Aid that is non-need-based but that was used to meet need should be counted as need-based aid.

- Numbers should reflect the cohort awarded the dollars reported in H1.
- In the chart below, students may be counted in more than one row, and full-time freshmen should also be counted as full-time undergraduates.

• Do NOT include any aid related to the CARES Act or unique to the COVID-19 pandemic.

<sup>&</sup>lt;sup>14</sup> The University provides certain employees tuition waivers for their dependents, subject to eligibility criteria.

<sup>&</sup>lt;sup>15</sup> Certain students reported in section B1 as part time are considered full time for aid purposes in H2 as they complete their degree or due to medical accommodations.

		First-time Full-time Freshmen	Full-time Undergrad (Incl. Fresh)	Less Than Full-time Undergrad
Α	Number of degree-seeking undergraduate students (CDS Item B1 if reporting on Fall 2021 cohort)	1,560	6,710	NA
В	Number of students in line <b>a</b> who applied for need-based financial aid	924	3,675	NA
С	Number of students in line <b>b</b> who were determined to have financial need	795	3,289	NA
D	Number of students in line <b>c</b> who were awarded any financial aid	795	3,289	NA
E	Number of students in line <b>d</b> who were awarded any need-based scholarship or grant aid	788	3,255	NA
F	Number of students in line <b>d</b> who were awarded any need-based self-help aid	586	2,659	NA
G	Number of students in line <b>d</b> who were awarded any non-need-based scholarship or grant aid <sup>16</sup>	61	135	NA
н	Number of students in line <b>d</b> whose need was fully met ( <u>exclude PLUS loans, unsubsidized</u> <u>loans, and private alternative loans</u> )	795	3,181	NA
1	On average, the percentage of need that was met of students who were awarded any need- based aid. Exclude any aid that was awarded in excess of need as well as any resources that were awarded to replace EFC (PLUS)	100.0%	99.6%	NA

<sup>&</sup>lt;sup>16</sup> This represents funding from external sources.

The information provided is accurate and complete to the best of our knowledge, as derived from available records relied on by the University.

	loans, unsubsidized loans, and private alternative loans) <sup>17</sup>			
J	The average financial aid package of those in line <b>d</b> . Exclude any resources that were awarded to replace EFC (PLUS loans, unsubsidized loans, and private alternative loans)	\$66,300	\$64,557	NA
к	Average need-based scholarship and grant award of those in line <b>e</b>	\$63,971	\$61,680	NA
L	Average need-based self-help award (excluding PLUS loans, unsubsidized loans, and private alternative loans) of those in line <b>f</b>	\$1,884	\$2,305	NA
Μ	Average need-based loan ( <u>excluding PLUS</u> <u>loans, unsubsidized loans, and private</u> <u>alternative loans</u> ) of those in line <b>f</b> who were awarded a need-based loan	\$3,121	\$3,859	NA

- H2A Number of Enrolled Students Awarded Non-need-based Scholarships and Grants: List the number of degree-seeking full-time and less-than-full-time undergraduates who had no financial need and who were awarded institutional non-need-based scholarship or grant aid.
  - Numbers should reflect the cohort awarded the dollars reported in H1.
  - In the chart below, students may be counted in more than one row, and full-time freshmen should also be

counted as full-time undergraduates.

• Do NOT include any aid related to the CARES Act or unique to the COVID-19 pandemic.

<sup>&</sup>lt;sup>17</sup> We guarantee to meet full demonstrated financial need for students pursuing their first degree. Combined Plan applicants, please see Combined Plan information: https://undergrad.admissions.columbia.edu/apply/combinedplan

The information provided is accurate and complete to the best of our knowledge, as derived from available records relied on by the University.

		First-time Full-time Freshmen	Full-time Undergrad (Incl. Fresh.)	Less Than Full-time Undergrad
N	Number of students in line <b>a</b> who had no financial need and who were awarded institutional non-need-based scholarship or grant aid (exclude those who were awarded athletic awards and tuition benefits)	NA	NA	NA
0	Average dollar amount of institutional non- need-based scholarship and grant aid awarded to students in line <b>n</b>	NA	NA	NA
Ρ	Number of students in line <b>a</b> who were awarded an institutional non-need-based athletic scholarship or grant	NA	NA	NA
Q	Average dollar amount of institutional non- need-based athletic scholarships and grants awarded to students in line <b>p</b>	NA	NA	NA

# Note: These are the graduates and loan types to include and exclude in order to fill out CDS H4 and H5.

Include:

• 2021 undergraduate class: all students who started at your institution as first-time students and

received a bachelor's degree between July 1, 2020 and June 30, 2021.

- Only loans made to students who borrowed while enrolled at your institution.
- Co-signed loans.

Exclude

- Students who transferred in.
- Money borrowed at other institutions.
- Parent loans

- Students who did not graduate or who graduated with another degree or certificate (but no bachelor's degree).
- Any aid related to the CARE Act or unique the COVID-19 pandemic.
- H4 Provide the number of students in the 2021 undergraduate class who started at your institution as first-time students and received a bachelor's degree between July 1, 2020 and June 30, 2021. Exclude students who transferred into your institution.

1,239

# H5. Number and percent of students in class (defined in H4 above) borrowing from federal, non-federal, and any loan sources, and the average (or mean) amount borrowed.

• The "Average per-undergraduate-borrower cumulative principal borrowed," is designed to provide better

information about student borrowing from federal and nonfederal (institutional, state, commercial) sources.

• The numbers, percentages, and averages for each row should be based only on the loan source specified for the particular row. For example, the federal loans average (row b) should only be the cumulative average of federal loans and the private loans average (row e) should only be the cumulative average of private loans.

Source/Type of Loan	Number in	Percent of	Average per-
	the class	the class	undergraduate-
	(defined in	(defined	borrower
	H4 above)	above) who	cumulative

		who borrowed from the types of loans specified in the first column	borrowed from the types of loans specified in the first column (nearest 1%)	principal borrowed from the types of loans specified in the first column (nearest \$1)
A	Any loan program: Federal Perkins, Federal Stafford Subsidized and Unsubsidized, institutional, state, private loans that your institution is aware of, etc. Include both Federal Direct Student Loans and Federal Family Education Loans.	235	18.97%	\$26,495
В	Federal loan programs: Federal Perkins, Federal Stafford Subsidized and Unsubsidized. Include both Federal Direct Student Loans and Federal Family Education Loans.	204	16.46%	\$13,720
С	Institutional loan programs.	16	1.29%	\$7,066
D	State loan programs.	0	0.00%	\$0
Е	Private student loans made by a bank or lender.	69	5.57%	\$48,035

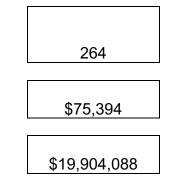
### Aid to Undergraduate Degree-seeking Nonresident Aliens

### • Report numbers and dollar amounts for the same academic year checked in item H1

**H6** Indicate your institution's policy regarding institutional scholarship and grant aid for undergraduate degree-seeking nonresident aliens:



Institutional need-based scholarship or grant aid is available Institutional non-need-based scholarship or grant aid is available Institutional scholarship or grant aid is not available



If institutional financial aid is available for undergraduate degree-seeking nonresident aliens, provide the number of undergraduate degree-seeking nonresident aliens who were awarded need-based or non-need-based aid:

Average dollar amount of institutional financial aid awarded to undergraduate degree-seeking nonresident aliens:

Total dollar amount of institutional financial aid awarded to undergraduate degree-seeking nonresident aliens:

H7 Check off all financial aid forms nonresident alien first-year financial aid applicants must submit:



Institution's own financial aid form

- CSS/Financial Aid PROFILE
- International Student's Financial Aid Application
- International Student's Certification of Finances

X Other (specify):

Parent and student income tax forms

### **Process for First-Year/Freshman Students**

H8 Check off all financial aid forms domestic first-year (freshman) financial aid applicants must submit:



	Institution's own financial aid formCSS/Financial Aid PROFILEXXState aid formXNoncustodial PROFILEBusiness/Farm SupplementXOther (specify):Parent and student income tax forms	
H9	Indicate filing dates for first-year (freshman) studer	its:
	Priority date for filing required financial aid	
	forms:	NA
	Deadline for filing required financial aid	
	forms:	February 15
	No deadline for filing required forms (applications processed on a rolling basis)	
H10	Indicate notification dates for first-year (freshman)	students (answer a or b):
	a) Students notified on or about (date): April 1	_
	<ul> <li>b) Students notified on a rolling basis:</li> <li>Yes</li> <li>No</li> <li>If yes, starting date:</li> </ul>	

**H11** Indicate reply dates:

Students mu	Students must reply by (date):			
or within	weeks of notification.	1.00		

### Types of Aid Available

Please check off all types of aid available to undergraduates at your institution:

### H12 Loans

X X	Direct Subsidized Stafford Loans Direct Unsubsidized Stafford Loans
Х	Direct PLUS Loans
	Federal Perkins Loans
	Federal Nursing Loans
	State Loans
Х	College/university loans from institutional funds
Х	Other (specify):
	Private loans

### H13 Need Based Scholarships and Grants

Х	Federal Pell
Х	SEOG
Х	State scholarships/grants
Х	Private scholarships
Х	College/university scholarship or grant aid from institutional
^	funds
	United Negro College Fund
	Federal Nursing Scholarship

Other (specify):

	Non-Need	Need-
	Based	Based
Academics	NA	NA
Alumni affiliation	NA	NA
Art	NA	NA
Athletics	NA	NA
Job skills	NA	NA
ROTC	NA	
Leadership	NA	NA
Minority status	NA	NA
Music/drama	NA	NA
Religious affiliation	NA	NA
State/district residency	NA	NA

**H14** Check off criteria used in awarding institutional aid. Check all that apply.

**H15** If your institution has recently implemented any major financial aid policy, program, or initiative to make your institution more affordable to incoming students such as replacing loans with grants, or waiving costs for families below a certain income level please provide details below:

The University instituted changes for the 2022-23 academic year intended to increase access and support families, include:

-Expanded financial aid for students of families with incomes below \$66,000. Families at this income level and with typical assets are not expected to contribute to the cost of a Columbia education. The previous threshold was \$60,000.

-Increased aid for students from middle income families, by increasing the income threshold at which tuition is fully covered in the aid package. Families with incomes up to \$150,000 and with typical assets will attend Columbia tuition-free. -\$2,000 to assist low-income students in start-up support for books, clothing or other personal expenses.

- As a result, the University expects to award \$200 million in scholarships and grants to undergraduates in the College and Engineering next year, where more than one-half of students receive financial assistance to attend Columbia.

Are these policies related to the COVID-19 pandemic?

	Yes
Х	No

### I. INSTRUCTIONAL FACULTY AND CLASS SIZE

# 11. Please report the number of instructional faculty members in each category for Fall 2021. Include faculty who are on your institution's payroll on the census date your institution uses for IPEDS/AAUP.

The following definition of full-time instructional faculty is used by the American Association of University Professors (AAUP) in its annual Faculty Compensation Survey (the part time definitions are not used by AAUP). Instructional Faculty is defined as those members of the instructional-research staff whose major regular assignment is instruction, including those with released time for research. Use the chart below to determine inclusions and exclusions:

Full-time Part-time

A	Instructional faculty in preclinical and clinical medicine, faculty who are not paid (e.g., those who donate their services or are in the military), or research-only faculty, post-doctoral fellows, or pre-doctoral fellows	Exclude	Include only if they teach one or more non- clinical credit courses
В	Administrative officers with titles such as dean of students, librarian, registrar, coach, and the like, even though they may devote part of their time to classroom instruction and may have faculty status	Exclude	Include if they teach one or more non- clinical credit courses
С	Other administrators/staff who teach one or more non-clinical credit courses even though they do not have faculty status	Exclude	Include
D	Undergraduate or graduate students who assist in the instruction of courses, but have titles such as teaching assistant, teaching fellow, and the like	Exclude	Exclude
Е	Faculty on sabbatical or leave with pay	Include	Exclude
F	Faculty on leave without pay	Exclude	Exclude
G	Replacement faculty for faculty on sabbatical leave or leave with pay	Exclude	Include

*Full-time instructional faculty:* faculty employed on a full-time basis for instruction (including those with released time for research)

*Part-time instructional faculty:* Adjuncts and other instructors being paid solely for part-time classroom instruction. Also includes full-time faculty teaching less than two semesters, three quarters, two trimesters, or two four-month sessions. Employees who are not considered full-time instruction faculty but who teach one or more non-clinical credit courses may be counted as part-time faculty. *Minority faculty:* includes faculty who designate themselves as Black, non-Hispanic; American Indian or Alaska Native; Asian, Native Hawaiian or other Pacific Islander, or Hispanic.

**Doctorate:** includes such degrees as Doctor of Philosophy, Doctor of Education, Doctor of Juridical Science, and Doctor of Public Health in any field such as arts, sciences, education, engineering, business, and public administration. Also includes terminal degrees formerly designated as "first professional," including dentistry (DDS or DMD), medicine (MD), optometry (OD), osteopathic medicine (DO), pharmacy (DPharm or BPharm), podiatric medicine (DPM), veterinary medicine (DVM), chiropractic (DC or DCM), or law (JD).

*Terminal master's degree:* a master's degree that is considered the highest degree in a field: example, M. Arch (in architecture) and MFA (master of fine arts in art or theater).

		Part-	
l1.	Full-Time	Time	Total
	Morningside		

A	Total number of instructional faculty <sup>18</sup>	1,598	1,589	3,187
В	Total number who are members of minority groups <sup>19</sup>	431	369	800
С	Total number who are women	598	685	1,283
D	Total number who are men	1,000	902	1,902
E	Total number who are nonresident aliens (international)	121	32	153

<sup>&</sup>lt;sup>18</sup> The total excludes 19 full-time visiting faculty from other institutions and includes instructional faculty who did not provide gender data. 353 part-time faculty teach classes with at least one undergraduate student enrolled.

<sup>&</sup>lt;sup>19</sup> Faculty self-identifying as members of one or more minority groups are included. Also includes international faculty who self-identify as members of a minority group.

The information provided is accurate and complete to the best of our knowledge, as derived from available records relied on by the University.

F	Total number with doctorate, or other terminal degree <sup>20</sup>	1,523	879	2,402
G	Total number whose highest degree is a master's but not a terminal master's	34	514	548
н	Total number whose highest degree is a bachelor's	37	183	220
I	Total number whose highest degree is unknown or other (Note: Items <b>f</b> , <b>g</b> , <b>h</b> , and <b>i</b> must sum up to item <b>a</b> .)	4	13	17
J	Total number in stand-alone graduate/professional programs in which faculty teach virtually only graduate-level students <sup>21</sup>	418	1,020	1,438

### I2. Student to Faculty Ratio

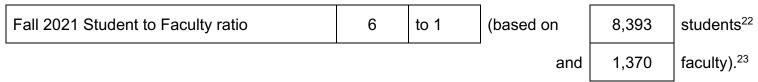
Report the Fall 2021 ratio of full-time equivalent students (full-time plus 1/3 part time) to full-time equivalent instructional faculty (full time plus 1/3 part time). In the ratio calculations, exclude both faculty and students in stand-alone graduate or professional programs such as medicine, law, veterinary, dentistry, social work, business, or public health in which faculty teach virtually only graduate level students.

<sup>&</sup>lt;sup>20</sup> 261 of the 353 part-time faculty teaching undergraduates have a doctorate or other terminal degree.

<sup>&</sup>lt;sup>21</sup> Faculty appointed in stand-alone programs include Architecture, Business, Journalism, Law, School of International and Public Affairs, School of Professional Studies, and Social Work. Faculty in Columbia Engineering, Arts & Sciences, and School of the Arts teach both undergraduate and graduate students.

The information provided is accurate and complete to the best of our knowledge, as derived from available records relied on by the University.

• Do not count undergraduate or graduate student teaching assistants as faculty.



### I3. Undergraduate Class Size

In the table below, please use the following definitions to report information about the size of classes and class sections offered in the Fall 2021 term.

• Please include classes that have been moved online in response to the COVID-19 pandemic.

**Class Sections:** A class section is an organized course offered for credit, identified by discipline and number, meeting at a stated time or times in a classroom or similar setting, and not a subsection such as a laboratory or discussion session. Undergraduate class sections are defined as any sections in which at least one degree-seeking undergraduate student is enrolled for credit. Exclude distance learning classes and noncredit classes and individual instruction such as dissertation or thesis research, music instruction, or one-to-one readings. Exclude students in independent study, co-operative programs, internships, foreign language taped tutor sessions, practicums, and all students in one-on-one classes. Each class section should be counted only once and should not be duplicated because of course catalog cross-listings.

**Class Subsections:** A class subsection includes any subsection of a course, such as laboratory, recitation, and discussion subsections that are supplementary in nature and are scheduled to meet separately from the lecture portion of the course. Undergraduate subsections are defined as any subsections of courses in which degree-seeking undergraduate students enrolled for credit. As above, exclude noncredit classes and individual instruction such as dissertation or thesis research, music instruction, or one-to-one readings. Each class subsection should be counted only once and should not be duplicated because of cross-listings.

<sup>&</sup>lt;sup>22</sup> Student FTE reflects undergraduate enrollment.

<sup>&</sup>lt;sup>23</sup> Faculty FTE includes Arts & Sciences, Columbia Engineering, and School of the Arts because they teach both undergraduate and graduate students. The information provided is accurate and complete to the best of our knowledge, as derived from available records relied on by the University.

Using the above definitions, please report for each of the following class-size intervals the number of *class sections* and *class subsections* offered in Fall 2021. For example, a lecture class with 800 students who met at another time in 40 separate labs with 20 students should be counted once in the "100+" column in the class section column and 40 times under the "20-29" column of the class subsections table.

### Number of Class Sections with Undergraduates Enrolled

	2-9	10-19	20-29	30-39	40-49	50-99	100+	Total		
CLASS SECTIONS	389	734	384	112	62	173	111	1,965		

#### **Undergraduate Class Size (provide numbers)**

	2-9	10-19	20-29	30-39	40-49	50-99	100+	Total
CLASS SUB-								
SECTIONS								

### J. Disciplinary areas of DEGREES CONFERRED

### J1 Degrees conferred between July 1, 2020 and June 30, 2021

For each of the following discipline areas, provide the percentage of diplomas/certificates, associate, and bachelor's degrees awarded. To determine the percentage, use majors, not headcount (e.g., students with one degree but a double major will be represented twice). Calculate the percentage from your institution's IPEDS Completions by using the sum of 1st and 2nd majors for each CIP code as the numerator and the sum of the Grand Total by 1st Majors and the Grand Total by 2nd major as the denominator. If you prefer, you can compute the percentages using 1st majors only.<sup>24</sup>

Category	Diploma/Certificates	Associate	Bachelor's	CIP 2020 Categories to Include
Agriculture				01
Natural resources and conservation			0.11%	03
Architecture			0.43%	04
Area, ethnic, and gender studies			4.03%	05
Communication/journalism				09
Communication technologies				10
Computer and information sciences			16.12%	11
Personal and culinary services				12
Education				13
Engineering			14.08%	14
Engineering technologies				15
Foreign languages, literatures, and linguistics			3.49%	16
Family and consumer sciences				19
Law/legal studies				22
English			5.10%	23
Liberal arts/general studies			0.11%	24
Library science				25
Biological/life sciences			6.23%	26
Mathematics and statistics			6.34%	27
Military science and military technologies				28 & 29

<sup>&</sup>lt;sup>24</sup> Majors and concentrations are offered. Percentages include first and second majors/concentrations.

The information provided is accurate and complete to the best of our knowledge, as derived from available records relied on by the University.

Interdisciplinary studies			1.72%	30
Parks and recreation				31
Philosophy and religious studies			2.53%	38
Theology and religious vocations				39
Physical sciences			2.90%	40
Science technologies				41
Psychology			6.02%	42
Homeland Security, law enforcement, firefighting, and protective services				43
Public administration and social services				44
Social sciences			21.28%	45
Construction trades				46
Mechanic and repair technologies				47
Precision production				48
Transportation and materials moving				49
Visual and performing arts			4.25%	50
Health professions and related programs				51
Business/marketing				52
History			5.27%	54
Other				
TOTAL (should = 100%)	0%	0%	100%	

**Common Data Set Definitions** 

All definitions related to the financial aid section appear at the end of the Definitions document.

" Items preceded by an asterisk (\*) represent definitions agreed to among publishers which do not appear on the CDS document but may be present on individual publishers' surveys.

\*Academic advisement: Plan under which each student is assigned to a faculty member or a trained adviser, who, through regular meetings, helps the student plan and implement immediate and long-term academic and vocational goals. Accelerated program: Completion of a college program of study in fewer than the usual number of years, most often by attending summer sessions and carrying extra courses during the regular academic term.

Admitted student: Applicant who is offered admission to a degree-granting program at your institution.

\*Adult student services: Admission assistance, support, orientation, and other services expressly for adults who have started college for the first time, or who are re-entering after a lapse of a few years.

**American Indian or Alaska Native:** A person having origins in any of the original peoples of North and South America (including Central America) and maintaining tribal affiliation or community attachment.

**Applicant (first-time, first year):** An individual who has fulfilled the institution's requirements to be considered for admission (including payment or waiving of the application fee, if any) and who has been notified of one of the following actions: admission, nonadmission, placement on waiting list, or application withdrawn (by applicant or institution).

**Application fee:** That amount of money that an institution charges for processing a student's application for acceptance. This amount is *not* creditable toward tuition and required fees, nor is it refundable if the student is not admitted to the institution.

**Asian:** A person having origins in any of the original peoples of the Far East, Southeast Asia, or the Indian subcontinent, including, for example, Cambodia, China, India, Japan, Korea, Malaysia, Pakistan, the Philippine Islands, Thailand, and Vietnam.

**Associate degree:** An award that normally requires at least two but less than four years of full-time equivalent college work. **Bachelor's degree:** An award (baccalaureate or equivalent degree, as determined by the Secretary of the U.S. Department of Education) that normally requires at least four years but *not* more than five years of full-time equivalent college-level work. This includes ALL bachelor's degrees conferred in a five-year cooperative (work-study plan) program. (A cooperative plan provides for alternate class attendance and employment in business, industry, or government; thus, it allows students to combine actual work experience with their college studies.) Also, it includes bachelor's degrees in which the normal four years of work are completed in three years.

Black or African American: A person having origins in any of the black racial groups of Africa.

Board (charges): Assume average cost for 19 meals per week or the maximum meal plan.

**Books and supplies (costs):** Average cost of books and supplies. Do not include unusual costs for special groups of students (e.g., engineering or art majors), unless they constitute the majority of students at your institution.

Calendar system: The method by which an institution structures most of its courses for the academic year.

**Campus Ministry:** Religious student organizations (denominational or nondenominational) devoted to fostering religious life on college campuses. May also refer to Campus Crusade for Christ, an interdenominational Christian organization.

\*Career and placement services: A range of services, including (often) the following: coordination of visits of employers to campus; aptitude and vocational testing; interest inventories, personal counseling; help in resume writing, interviewing, launching the job search; listings for those students desiring employment and those seeking permanent positions; establishment of a permanent reference folder; career resource materials.

Carnegie units: One year of study or the equivalent in a secondary school subject.

Certificate: See Postsecondary award, certificate, or diploma.

**Class rank:** The relative numerical position of a student in his or her graduating class, calculated by the high school on the basis of grade-point average, whether weighted or unweighted.

**College-preparatory program:** Courses in academic subjects (English, history and social studies, foreign languages, mathematics, science, and the arts) that stress preparation for college or university study.

**Common Application:** The standard application form distributed by the National Association of Secondary School Principals for a large number of private colleges who are members of the Common Application Group.

\*Community service program: Referral center for students wishing to perform volunteer work in the community or participate in volunteer activities coordinated by academic departments.

**Commuter:** A student who lives off campus in housing that is not owned by, operated by, or affiliated with the college. This category includes students who commute from home and students who have moved to the area to attend college.

**Clock hour:** A unit of measure that represents an hour of scheduled instruction given to students. Also referred to as contact hour.

**Continuous basis (for program enrollment):** A calendar system classification that is used by institutions that enroll students at any time during the academic year. For example, a cosmetology school or a word processing school might allow students to enroll and begin studies at various times, with no requirement that classes begin on a certain date.

**Cooperative education program:** A program that provides for alternate class attendance and employment in business, industry, or government.

**Cooperative housing:** College-owned, -operated, or -affiliated housing in which students share room and board expenses and participate in household chores to reduce living expenses.

\*Counseling service: Activities designed to assist students in making plans and decisions related to their education, career, or personal development.

**Credit:** Recognition of attendance or performance in an instructional activity (course or program) that can be applied by a recipient toward the requirements for a degree, diploma, certificate, or recognized postsecondary credential.

**Credit course:** A course that, if successfully completed, can be applied toward the number of courses required for achieving a degree, diploma, certificate, or other recognized postsecondary credential.

**Credit hour:** A unit of measure representing an hour (50 minutes) of instruction over a 15-week period in a semester or trimester system or a 10-week period in a quarter system. It is applied toward the total number of hours needed for completing the requirements of a degree, diploma, certificate, or recognized postsecondary credential.

**Cross-registration:** A system whereby students enrolled at one institution may take courses at another institution without having to apply to the second institution.

**Deferred admission:** The practice of permitting admitted students to postpone enrollment, usually for a period of one academic term or one year.

**Degree:** An award conferred by a college, university, or other postsecondary education institution as official recognition for the successful completion of a program of studies.

**Degree-seeking students:** Students enrolled in courses for credit who are recognized by the institution as seeking a degree or recognized postsecondary credential. At the undergraduate level, this is intended to include students enrolled in vocational or occupational programs.

**Differs by program (calendar system):** A calendar system classification that is used by institutions that have occupational/vocational programs of varying length. These schools may enroll students at specific times depending on the program desired. For example, a school might offer a two-month program in January, March, May, September, and November; and a three-month program in January, April, and October.

Diploma: See Postsecondary award, certificate, or diploma.

**Distance learning:** An option for earning course credit at off-campus locations via cable television, internet, satellite classes, videotapes, correspondence courses, or other means.

**Doctor's degree-research/scholarship**: A Ph.D. or other doctor's degree that requires advanced work beyond the master's level, including the preparation and defense of a dissertation based on original research, or the planning and execution of an original project demonstrating substantial artistic or scholarly achievement. Some examples of this type of degree may include Ed.D., D.M.A., D.B.A., D.Sc., D.A., or D.M, and others, as designated by the awarding institution.

**Doctor's degree-professional practice**: A doctor's degree that is conferred upon completion of a program providing the knowledge and skills for the recognition, credential, or license required for professional practice. The degree is awarded after a period of study such that the total time to the degree, including both pre-professional and professional preparation, equals at least six full-time equivalent academic years. Some of these degrees were formerly classified as "first-professional" and may include: Chiropractic (D.C. or D.C.M.); Dentistry (D.D.S. or D.M.D.); Law (L.L.B. or J.D.); Medicine (M.D.); Optometry (O.D.); Osteopathic Medicine (D.O); Pharmacy (Pharm.D.); Podiatry (D.P.M., Pod.D., D.P.); or, Veterinary Medicine (D.V.M.), and others, as designated by the awarding institution.

**Doctor's degree-other**: A doctor's degree that does not meet the definition of a doctor's degree - research/scholarship or a doctor's degree - professional practice.

**Double major:** Program in which students may complete two undergraduate programs of study simultaneously.

**Dual enrollment:** A program through which high school students may enroll in college courses while still enrolled in high school. Students are not required to apply for admission to the college in order to participate.

**Early action plan:** An admission plan that allows students to apply and be notified of an admission decision well in advance of the regular notification dates. If admitted, the candidate is not committed to enroll; the student may reply to the offer under the college's regular reply policy.

**Early admission:** A policy under which students who have not completed high school are admitted and enroll full time in college, usually after completion of their junior year.

**Early decision plan:** A plan that permits students to apply and be notified of an admission decision (and financial aid offer if applicable) well in advance of the regular notification date. Applicants agree to accept an offer of admission and, if admitted, to withdraw their applications from other colleges. There are three possible decisions for early decision applicants: admitted, denied, or not admitted but forwarded for consideration with the regular applicant pool, without prejudice.

**English as a Second Language (ESL):** A course of study designed specifically for students whose native language is not English.

**Exchange student program-domestic:** Any arrangement between a student and a college that permits study for a semester or more at another college **in the United States** without extending the amount of time required for a degree. **See also Study abroad**.

**External degree program:** A program of study in which students earn credits toward a degree through independent study, college courses, proficiency examinations, and personal experience. External degree programs require minimal or no classroom attendance.

**Extracurricular activities (as admission factor):** Special consideration in the admissions process given for participation in both school and nonschool-related activities of interest to the college, such as clubs, hobbies, student government, athletics, performing arts, etc.

**First-time student:** A student attending any institution for the first time at the level enrolled. Includes students enrolled in the fall term who attended a postsecondary institution for the first time at the same level in the prior summer term. Also includes students who entered with advanced standing (college credit earned before graduation from high school).

**First-time**, **first-year** (**freshman**) **student**: A student attending any institution for the first time at the undergraduate level. Includes students enrolled in the fall term who attended college for the first time in the prior summer term. Also includes students who entered with advanced standing (college credits earned before graduation from high school).

**First-year student:** A student who has completed less than the equivalent of 1 full year of undergraduate work; that is, less than 30 semester hours (in a 120-hour degree program) or less than 900 clock hours.

**Freshman:** A first-year undergraduate student.

\*Freshman/new student orientation: Orientation addressing the academic, social, emotional, and intellectual issues involved in beginning college. May be a few hours or a few days in length; at some colleges, there is a fee.

**Full-time student (undergraduate):** A student enrolled for 12 or more semester credits, 12 or more quarter credits, or 24 or more clock hours a week each term.

**Geographical residence (as admission factor):** Special consideration in the admission process given to students from a particular region, state, or country of residence.

**Grade-point average (academic high school GPA):** The sum of grade points a student has earned in secondary school divided by the number of courses taken. The most common system of assigning numbers to grades counts four points for an A, three points for a B, two points for a C, one point for a D, and no points for an E or F. Unweighted GPA's assign the same weight to each course. Weighting gives students additional points for their grades in advanced or honors courses.

**Graduate student:** A student who holds a bachelor's or equivalent, and is taking courses at the post-baccalaureate level. **\*Health services:** Free or low cost on-campus primary and preventive health care available to students.

**High school diploma or recognized equivalent:** A document certifying the successful completion of a prescribed secondary school program of studies, or the attainment of satisfactory scores on the Tests of General Educational Development (GED), or another state-specified examination.

**Hispanic or Latino:** A person of Mexican, Puerto Rican, Cuban, South or Central American, or other Spanish culture or origin, regardless of race.

**Honors program:** Any special program for very able students offering the opportunity for educational enrichment, independent study, acceleration, or some combination of these.

**Independent study:** Academic work chosen or designed by the student with the approval of the department concerned, under an instructor's supervision, and usually undertaken outside of the regular classroom structure.

**In-state tuition:** The tuition charged by institutions to those students who meet the state's or institution's residency requirements.

International student: See Nonresident alien.

**International student group:** Student groups that facilitate cultural dialogue, support a diverse campus, assist international students in acclimation and creating a social network.

**Internship:** Any short-term, supervised work experience usually related to a student's major field, for which the student earns academic credit. The work can be full- or part-time, on- or off-campus, paid or unpaid.

\*Learning center: Center offering assistance through tutors, workshops, computer programs, or audiovisual equipment in reading, writing, math, and skills such as taking notes, managing time, taking tests.

\*Legal services: Free or low cost legal advice for a range of issues (personal and other).

**Liberal arts/career combination:** Program in which a student earns undergraduate degrees in two separate fields, one in a liberal arts major and the other in a professional or specialized major, whether on campus or through cross-registration.

**Master's degree**: An award that requires the successful completion of a program of study of generally one or two full-time equivalent academic years of work beyond the bachelor's degree. Some of these degrees, such as those in Theology (M.Div., M.H.L./Rav) that were formerly classified as "first-professional", may require more than two full-time equivalent academic years of work.

**Minority affiliation (as admission factor):** Special consideration in the admission process for members of designated racial/ethnic minority groups.

\*Minority student center: Center with programs, activities, and/or services intended to enhance the college experience of students of color.

**Model United Nations:** A simulation activity focusing on conflict resolution, globalization, and diplomacy. Assuming roles as foreign ambassadors and "delegates," students conduct research, engage in debate, draft resolutions, and may participate in a national Model UN conference.

**Native Hawaiian or Other Pacific Islander:** A person having origins in any of the original peoples of Hawaii, Guam, Samoa, or other Pacific Islands.

**Nonresident alien:** A person who is not a citizen or national of the United States and who is in this country on a visa or temporary basis and does not have the right to remain indefinitely.

\*On-campus day care: Licensed day care for students' children (usually age 3 and up); usually for a fee.

**Open admission:** Admission policy under which virtually all secondary school graduates or students with GED equivalency diplomas are admitted without regard to academic record, test scores, or other qualifications.

**Other expenses (costs):** Include average costs for clothing, laundry, entertainment, medical (if not a required fee), and furnishings.

**Out-of-state tuition:** The tuition charged by institutions to those students who do not meet the institution's or state's residency requirements.

**Part-time student (undergraduate):** A student enrolled for fewer than 12 credits per semester or quarter, or fewer than 24 clock hours a week each term.

\***Personal counseling**: One-on-one or group counseling with trained professionals for students who want to explore personal, educational, or vocational issues.

**Post-baccalaureate certificate:** An award that requires completion of an organized program of study requiring 18 credit hours beyond the bachelor's; designed for persons who have completed a baccalaureate degree but do not meet the requirements of academic degrees carrying the title of master.

**Post-master's certificate:** An award that requires completion of an organized program of study of 24 credit hours beyond the master's degree but does not meet the requirements of academic degrees at the doctoral level.

**Postsecondary award, certificate, or diploma:** Includes the following three IPEDS definitions for postsecondary awards, certificates, and diplomas of varying durations and credit/contact/clock hour requirements:

Less Than 1 Academic Year: Requires completion of an organized program of study at the postsecondary level (below the baccalaureate degree) in less than 1 academic year (2 semesters or 3 quarters) or in less than 900 clock hours by a student enrolled full-time.

At Least 1 But Less Than 2 Academic Years: Requires completion of an organized program of study at the postsecondary level (below the baccalaureate degree) in at least 1 but less than 2 full-time equivalent academic years, or designed for completion in at least 30 but less than 60 credit hours, or in at least 900 but less than 1,800 clock hours.

At Least 2 But Less Than 4 Academic Years: Requires completion of an organized program of study at the postsecondary level (below the baccalaureate degree) in at least 2 but less than 4 full-time equivalent academic years, or designed for completion in at least 60 but less than 120 credit hours, or in at least 1,800 but less than 3,600 clock hours.

**Private institution:** An educational institution controlled by a private individual(s) or by a nongovernmental agency, usually supported primarily by other than public funds, and operated by other than publicly elected or appointed officials. **Private for-profit institution:** A private institution in which the individual(s) or agency in control receives compensation, other than wages, rent, or other expenses for the assumption of risk.

**Private nonprofit institution:** A private institution in which the individual(s) or agency in control receives no compensation, other than wages, rent, or other expenses for the assumption of risk. These include both independent nonprofit schools and those affiliated with a religious organization.

Proprietary institution: See Private for-profit institution.

**Public institution:** An educational institution whose programs and activities are operated by publicly elected or appointed school officials, and which is supported primarily by public funds.

**Quarter calendar system:** A calendar system in which the academic year consists of three sessions called quarters of about 12 weeks each. The range may be from 10 to 15 weeks. There may be an additional quarter in the summer.

**Race/ethnicity:** Category used to describe groups to which individuals belong, identify with, or belong in the eyes of the community. The categories do not denote scientific definitions of anthropological origins. A person may be counted in only one group.

**Race/ethnicity unknown:** Category used to classify students or employees whose race/ethnicity is not known and whom institutions are unable to place in one of the specified racial/ethnic categories.

**Recognized Postsecondary Credential:** Includes both Title IV eligible degrees, certificates, and other recognized postsecondary credentials. Any credential that is received after completion of a program that is eligible for Title IV federal student aid. Credentials that are awarded to recognize an individual's attainment of measurable technical or industry/occupational skills necessary to obtain employment or advance within an industry occupation. (Generally based on standards developed or endorsed by employers or industry associations).

**Religious affiliation/commitment (as admission factor):** Special consideration given in the admission process for affiliation with a certain church or faith/religion, commitment to a religious vocation, or observance of certain religious tenets/lifestyle.

\*Religious counseling: One-on-one or group counseling with trained professionals for students who want to explore religious problems or issues.

\***Remedial services:** Instructional courses designed for students deficient in the general competencies necessary for a regular postsecondary curriculum and educational setting.

**Required fees:** Fixed sum charged to students for items not covered by tuition and required of such a large proportion of all students that the student who does NOT pay is the exception. Do not include application fees or optional fees such as lab fees or parking fees.

**Resident alien or other eligible non-citizen:** A person who is not a citizen or national of the United States and who has been admitted as a legal immigrant for the purpose of obtaining permanent resident alien status (and who holds either an alien registration card [Form I-551 or I-151], a Temporary Resident Card [Form I-688], or an Arrival-Departure Record [Form

I-94] with a notation that conveys legal immigrant status, such as Section 207 Refugee, Section 208 Asylee, Conditional Entrant Parolee or Cuban-Haitian).

**Room and board (charges)—on campus:** Assume double occupancy in institutional housing and 19 meals per week (or maximum meal plan).

**Secondary school record (as admission factor):** Information maintained by the secondary school that may include such things as the student's high school transcript, class rank, GPA, and teacher and counselor recommendations.

**Semester calendar system:** A calendar system that consists of two semesters during the academic year with about 16 weeks for each semester of instruction. There may be an additional summer session.

Student-designed major: A program of study based on individual interests, designed with the assistance of an adviser.

**Study abroad:** Any arrangement by which a student completes part of the college program studying in another country. Can be at a campus abroad or through a cooperative agreement with some other U.S. college or an institution of another country.

\*Summer session: A summer session is shorter than a regular semester and not considered part of the academic year. It is not the third term of an institution operating on a trimester system or the fourth term of an institution operating on a quarter calendar system. The institution may have 2 or more sessions occurring in the summer months. Some schools, such as vocational and beauty schools, have year-round classes with no separate summer session.

**Talent/ability (as admission factor):** Special consideration given to students with demonstrated talent/abilities in areas of interest to the institution (e.g., sports, the arts, languages, etc.).

**Teacher certification program:** Program designed to prepare students to meet the requirements for certification as teachers in elementary, middle/junior high, and secondary schools.

**Transfer applicant:** An individual who has fulfilled the institution's requirements to be considered for admission (including payment or waiving of the application fee, if any) and who has previously attended another college or university and earned college-level credit.

**Transfer student:** A student entering the institution for the first time but known to have previously attended a postsecondary institution at the same level (e.g., undergraduate). The student may transfer with or without credit.

**Transportation (costs):** Assume two round trips to student's hometown per year for students in institutional housing or daily travel to and from your institution for commuter students.

Trimester calendar system: An academic year consisting of 3 terms of about 15 weeks each.

**Tuition:** Amount of money charged to students for instructional services. Tuition may be charged per term, per course, or per credit.

**\*Tutoring:** May range from one-on-one tutoring in specific subjects to tutoring in an area such as math, reading, or writing. Most tutors are college students; at some colleges, they are specially trained and certified.

**Unit:** a standard of measurement representing hours of academic instruction (e.g., semester credit, quarter credit, clock hour).

**Undergraduate:** A student enrolled in a four- or five-year bachelor's degree program, an associate degree program, or a vocational or technical program below the baccalaureate.

\*Veteran's counseling: Helps veterans and their dependents obtain benefits for their selected program and provides certifications to the Veteran's Administration. May also provide personal counseling on the transition from the military to a civilian life.

\*Visually impaired: Any person whose sight loss is not correctable and is sufficiently severe as to adversely affect educational performance.

**Volunteer work (as admission factor):** Special consideration given to students for activity done on a volunteer basis (e.g., tutoring, hospital care, working with the elderly or disabled) as a service to the community or the public in general.

Wait list: List of students who meet the admission requirements but will only be offered a place in the class if space becomes available.

**Weekend college:** A program that allows students to take a complete course of study and attend classes only on weekends. **White:** A person having origins in any of the original peoples of Europe, the Middle East, or North Africa.

\*Women's center: Center with programs, academic activities, and/or services intended to promote an understanding of the evolving roles of women.

**Work experience (as admission factor):** Special consideration given to students who have been employed prior to application, whether for relevance to major, demonstration of employment-related skills, or as explanation of student's academic and extracurricular record.

### Financial Aid Definitions

**External scholarships and grants:** Scholarships and grants received from outside (private) sources that students bring with them (e.g., Kiwanis, National Merit scholarships). The institution may process paperwork to receive the dollars, but it has no role in determining the recipient or the dollar amount awarded.

**Financial aid applicant:** Any applicant who submits **any one of** the institutionally required financial aid applications/forms, such as the FAFSA.

**Indebtedness:** Aggregate dollar amount borrowed through any loan program (federal, state, subsidized, unsubsidized, private, etc.; excluding parent loans) while the student was enrolled at an institution. Student loans co-signed by a parent are assumed to be the responsibility of the student and **should** be included.

**Institutional scholarships and grants**: Endowed scholarships, annual gifts and tuition funded grants for which the institution determines the recipient.

Financial need: As determined by your institution using the federal methodology and/or your institution's own standards.

**Need-based aid:** College-funded or college-administered award from institutional, state, federal, or other sources for which a student must have financial need to qualify. This includes both institutional and non-institutional student aid (grants, jobs, and loans).

**Need-based scholarship or grant aid:** Scholarships and grants from institutional, state, federal, or other sources for which a student must have financial need to qualify.

**Need-based self-help aid:** Loans and jobs from institutional, state, federal, or other sources for which a student must demonstrate financial need to qualify.

**Non-need-based scholarship or grant aid:** Scholarships and grants, gifts, or merit-based aid from institutional, state, federal, or other sources (including unrestricted funds or gifts and endowment income) awarded solely on the basis of academic achievement, merit, or any other non-need-based reason. When reporting questions H1 and H2, non-need-based aid that is used to meet need should be counted as need-based aid.

### Note: Suggested order of precedence for counting non-need money as need-based:

- 1. Non-need institutional grants
- 2. Non-need tuition waivers

- 3. Non-need athletic awards
- 4. Non-need federal grants
- 5. Non-need state grants
- 6. Non-need outside grants
- 7. Non-need student loans
- 8. Non-need parent loans
- 9. Non-need work

**Non-need-based self-help aid:** Loans and jobs from institutional, state, or other sources for which a student need not demonstrate financial need to qualify.

**Work study and employment**: Federal and state work study aid, and any employment packaged by your institution in financial aid awards.